

RS-H3-05 (K)*

RFID reader | 125 kHz | Unique

Product Card



^{*} Letter K refers to a reader with a common cathode.

Before use...



Please do not open the reader and do not make any changes. This results in loss of warranty.



In case of any questions please contact with us. We certainly answer to all questions and solve possible problems.



Please carefully read the following information before connecting the reader.



Please keep in mind, that there are factors as metal surfaces, which can affect on radio communication and correct reader operation. It is advisable to consult the mounting conditions before use with our staff.



Please contact with us before sending damaged products.



We offer possibility to change cable length and terminate it with a plug. Before make an order please contact with us to determine the details.

General information

The RFID reader **RS-H3-05 (K)** reads identification data wireless of passive transponders (cards, tags, etc.) compatible with UNIQUE standard. The built-in two-color LED and Buzzer for any use. The red LED cannot be used to indicate failure or danger.

LEDs are powered by internal voltage regulator via built-in resistors. The light is on when the appropriate LED is connected to the minus of power supply.

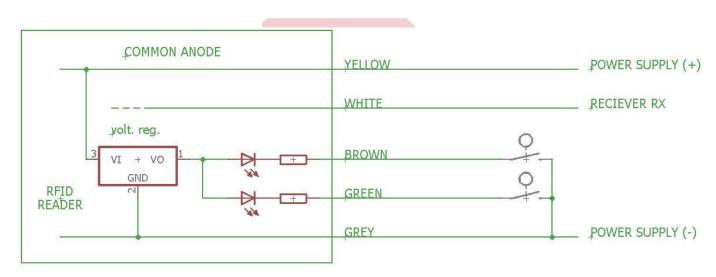
Grey – power supply (-) Yellow – power supply (+)

Green – green LED cathode (anode for "K" version)
Brown – red LED cathode (anode for "K" version)

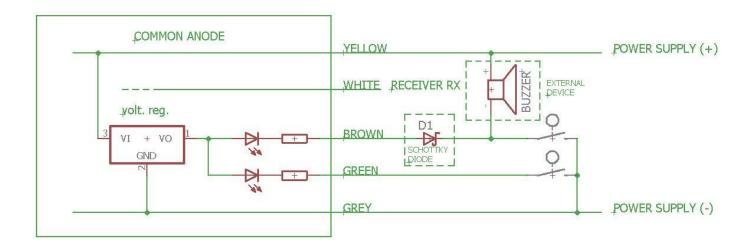
White - TX

The reader should be connected according to the scheme "A". In case of necessity of simultaneous control of LED and other devices (e.g. Buzzer) connect the reader according to the scheme "B":

SCHEME A



SCHEME B



For product with common cathode: LED connected in series with a resistor 330R has a cathode connected to the negative power supply. LED is activated when is connected to plus of power supply. To connect more than 5V, it is advised to use external resistor to avoid exceeding the maximum LED current. Minimum value of resistor can be calculated from the formula:

$$R_X = \frac{(Us - 1.6V)}{Id} - 330\Omega$$

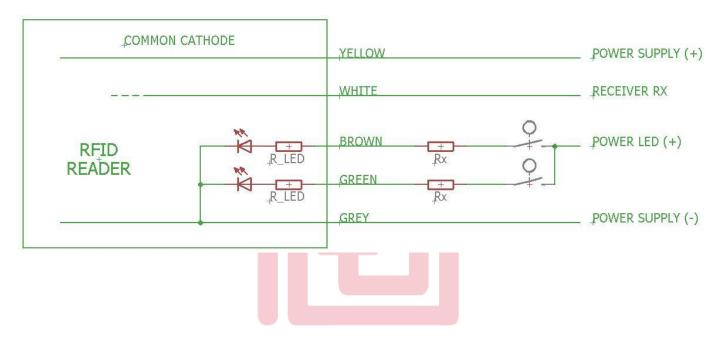
where:

R_x – External resistor

Us – Power supply voltage of LED Id – LED current (max. 10mA)

Connect the reader according to the scheme "C":

SCHEME C



biuro@drexia.pl

Data format

The read data (manufacturer code and serial number) after the correct parity bit check is sent as a 14-byte ASCII string via the RS-232 TTL open collector interface.

START	manufacturer code ID		serial number SN		checksum CRC		STOP
0x0A	2 ASCII signs		8 ASCII signs		2 ASCII signs		0x0D
	MSB	LSB	MSB	LSB	MSB	LSB	UXUD

Byte START and byte STOP help us identify the string we are receiving. Checksum is calculated as the XOR function of data read from the transponder.

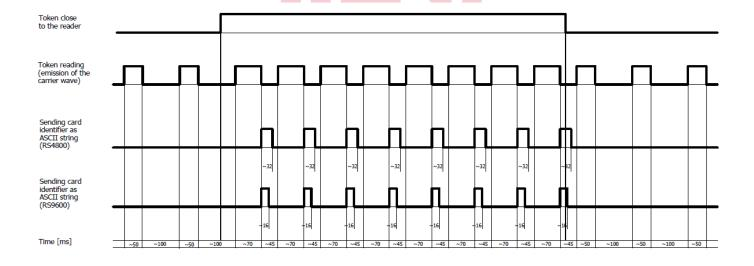
For example:

For code card ID = 54h i SN = 0025E588h

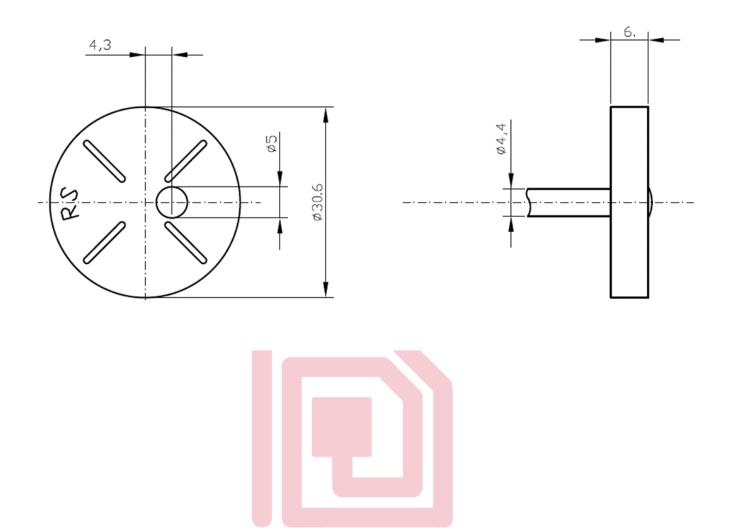
CRC = (54h) XOR (00h) XOR (25h) XOR (E5h) XOR (88H) = 1Ch

The following string will be output:

0x0A, 0x35, 0x34, 0x30, 0x30, 0x32, 0x35, 0x45, 0x35, 0x38, 0x38, 0x31, 0x43, 0x0D



- 1. The reader is waiting for the proximity of the token (card) trying to read it at a frequency of about 6 times per second (~ 50 ms [checking the presence of the card] + ~ 100 ms [gap between successive checks]).
- 2. After the token is approached, its identifier is read (\sim 70 ms) and it is sent as ASCII character strings, in subsequent sequences (\sim 45 ms).
- 3. After dismiss the token, the reader returns to the original reading about 6 times per second, waiting for the token to be re-approached.



Technical Data

Power supply 6,5-30 V DC

Nominal power supply voltage 12 V DC

Peak current 50 mA

Receiver current 12 mA (without LED)

Green LED current 10 mA (for "K" version do not exceed 15 mA)

Red LED current 10 mA (for "K" version do not exceed 15 mA)

Frequency 125 kHz

Type of transponder Manchester, 64 cycles per bit

Surface of the antenna 6,8 cm²

Reading range ~4 cm

Frequency range of the reader 119-140 kHz

Nominal frequency of the reader 125 kHz

Reading frequency 6/s for identification

2/s when transponder is in range of the reader

RS232 TTL – open collector, active state 0,

4800 bps, 8 bits, without parity and 1 stop

bit (8N1).

Possibility of ordering 9600bps version.

Mounting method tape, glue, etc.

Cable length 0,4 m

The maximum length of power and signal 2 m

connections

Reader temperature -20° C

+55° C

ROHS YES

The device cannot be powered from the DC network. It must be connected to the power supply via a 1A short-circuit protection.

The device marking is located on the bottom of the housing.

biuro@drexia.pl